Laminex

Waterloo™ Partitioning Systems

Partitions, Lockers, Vanities & Seating.

П

Þ.

0

61

0

A proud Australian <u>ma</u>nufacturer

Laminex[®] Waterloo[™] Partitioning Systems

Laminex Waterloo is made from high quality Australian Made Laminex substrates, backed by 85 years of expertise for quality you can trust. Assembled locally in Australia using only Global GreenTag certified Laminex substrates, the Laminex Waterloo range includes Shower and Toilet Partitions, Locker Systems, Vanities, Seating, Privacy Panels and Wall Panels. These can be customised for applications ranging from offices, retail spaces, health care facilities, educational facilities, sports and recreation venues and everywhere in between.

Why use Laminex Waterloo Partitioning Systems?



National Coverage

- National distribution coverage
- Nationwide approved referral installation network
- National sales & after sales support

Superior Quality

- Made from quality Laminex substrates with Global GreenTag certification
- Quality and durable system designs including:
 - Reinforced aluminium head rails for system strength
 - Anodised aluminium hardware & stainless steel screws
 - Rounded panel/door edges for added safety
- In-house design & manufacturing with total control of the process from start to finish.



Antimicrobial Surface Technology

• Laminex Multipurpose Compact Laminate & Laminex Structural MR[®] MDF features Protec⁺ Antimicrobial Technology, which inhibits the growth of bacteria, fungus, mould and now the COVID-19 virus.

Proud Australian Manufacturer

- Assembled in regional Australia
- Made from Australian made substrates.



Superior Warranties & Guarantees

- Laminex Compact Laminate Warranty 10 years
- Laminex Structural MR® MDF Warranty 7 years
- Partitioning Door Hardware Replacement Guarantee* 5 years

FRONT COVER: Floor to Ceiling Arched Doors Partitioning System in Laminex AbsoluteMatte Multipurpose Compact in Otway with matte black hardware.

Features & Benefits






Strong, robust hardware and fittings that complete the look

Our Waterloo range is supplied with a range of durable and high quality hardware for all of our systems.

Our Partitioning Systems are fitted with our exclusive 'Wave' hardware systems and stainless steel fittings for maximum reliability. We also use high quality reinforced aluminium headrails for added system strength.

And our Locker Systems use Europe's market leader, Ojmar locks, for our wide range of lock options.



Ease of installation

Laminex Waterloo Partitioning Systems are delivered cut-to-size and pre-drilled as 'flat packs,' complete with instructions and tools. In addition, our substrates are able to be cut on site if required.

This offer is available to all our account customers, but if you need someone to install our system for you, we have a nationwide approved referral installation network.



Sustainability

Laminex is committed to sustainability. It underpins all of our processes, from product manufacturing to building practices and forest management.

Our Laminex Waterloo range consists of two Global GreenTag rated substrates; Laminex Multipurpose Compact Laminate & Laminex Structural MR® MDF. Both are manufactured in wood sourced materials from sustainable, non-controversial plantations and achieve GreenRate Level A ratings.

Find all our documentation, certificates and reports at **laminex.com.au**.



Now more than ever, we understand the importance of maintaining hygiene in interior spaces we frequently touch such as toilet and shower partitioning.



Laminex has taken the lead with the introduction of Protec⁺, an antimicrobial surface technology that inhibits the growth of bacteria, fungus and now the COVID-19 virus, so whether you choose Multipurpose Compact Laminate or Structural MR MDF the surface will be protected.

Protec⁺ Fast Facts



Peace of mind

Laminex Protec⁺ antifungal and anitbacterial properties do not wipe off or leach out of the surface. This gives you enhanced antimicrobial protection for the expected life of the surface.



Cleaner environments, everywhere

Laminex Protec⁺ can be used to create a safer, cleaner environment anywhere, including hospitals, schools, hotels, shops, cafes, sport facilities and public toilets.



Proved effectiveness

Laminex Protec⁺ has been independently tested in accordance with a number of leading standards, including: ISO22196:2011, JIS Z2801 and ASTM G21, which measure antimircrobial activity and fungi resistance.



ABOVE: Toilet & Shower Partitioning: Floor to Ceiling Partitioning System in Laminex Multipurpose Compact Laminate in Classic Oak. Project: Pinnacle One Gym. Architect/Designer: InOne Projects. Photographer: Martin Seigner (FRMEZ).

Designing your Laminex Waterloo System

Step 01 Choose Your System Partitions, Lockers, Vanities, Seating



Step 02 Choose Your Substrate Compact Laminate or Structural MR MDF



Step 03 Choose Your Colour & Finish

Step 01 Choose Your System

ABOVE: Toilet Partitioning: <mark>Floor to Ceiling Arched Doors Laminex AbsoluteMatte Multipurpose Compact Laminate in Otway.</mark> Vanity Base: <mark>Laminex Multipurpose Compact Laminate in Planked Urban Oak.</mark> Vanity Top: Laminex Compact Laminate in Otway

0

0

Navigating the range

With a range of different systems and products to choose from, there's a Laminex Waterloo system suitable for your next project.



Partitioning Systems

Discover Laminex Waterloo Partitioning Systems and learn how effortless toilet and shower partitioning can really be. Choose from our standard range of systems, or work with our expert design team on a custom solution.



Locker Systems

With a wide range of colours and systems to choose from, along with a range of hardware options, Laminex Waterloo can outfit your locker and storage needs to complete your fit out. Choose from 1, 2, 3, 4 or Z Door designs, or customise your design.



Seating Systems

Complete your fit out with our pre-fabricated or custom designed seating and combination units. Choose from island or wall seating systems with full or slat seat benches, or combine your seating and locker design by selecting a combination unit.



Vanities

Designed for style and strength, and available in a wide range of colours, complement the rest of your project with our range of versatile vanities.

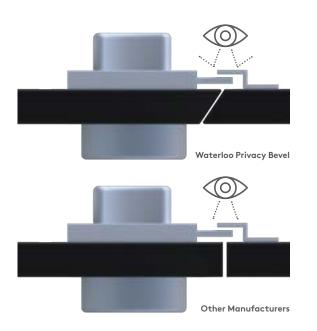
Select basins & tapware from a wide range to suit your design and application.





Toilet & Shower Partitioning Systems

Available in a variety of functional designs, Laminex Waterloo Toilet & Shower Partitioning Systems are ideal for many applications, looks and budgets. Featuring our Protec⁺ anti-microbial technology, our impact resistant Multipurpose Compact Laminate and Structural MR MDF (dry areas only), and highest quality hardware are integrated into a design that offers exceptional durability and stability, is easy to clean and offers overall low maintenance.



Privacy is Not An Optional Extra

Now available as a standard design across our Compact Laminate Partitioning range, our Privacy Bevel profiled doors allows for ultimate privacy without compromising design and aesthetics.

NB. Privacy bevel is only available for Multipurpose Compact Laminate, not available in Laminex Structural ${\rm MR}^{\otimes}$ MDF.



ABOVE: Floor to Ceiling Partitioning System in **Laminex Multipurpose Compact Laminate** in **Classic Oak**. Project: Pinnacle One Gym. Architect/Designer: InOne Projects. Photographer: Martin Seigner (FRMEZ).

Hardware & Components

Each system is pre-drilled and supplied with a range of durable, anodised hardware. A hardware kit includes a minimum of 3 concealed gravity hinges per door for added strength, door coat hooks, door stops, single action slide locks, slimline headrails and height adjustable legs where applicable.

For maximum reliability, our hardware is not off the shelf generic hardware. Instead we have developed our own exclusive 'Wave' hardware and reinforced aluminium headrails, and to top it off, all hardware is supplied with stainless steel fixings. Matte Black Hardware and Powdercoating Hardware to match Laminex Decors or Dulux colours is available as an upgrade option.

For even greater peace of mind, all Laminex Waterloo Partitioning System hardware now comes with a 5 year Door Hardware Replacement Guarantee, which includes hardware failure, as well as vandalism and accidental breakage.

For full terms and conditions, including how to make a claim go to: Laminex.com.au



Coat Hook Satin Chrome | Matte Black*



Gravity Concealed Hinge Satin Chrome | Matte Black*



Round Head Rail Satin Chrome | Matte Black*



Slide Lock Satin Chrome | Matte Black*



Slimline Door Bumper Satin Chrome | Matte Black*



U Channel Satin Chrome | Matte Black*



Lock Indicator Satin Chrome | Matte Black*



Pedestal Mounted Feet Satin Chrome | Matte Black*

Floor to Ceiling System*

Available in a range of door options to suit your design preferences, this system is a sleek and modern solution for public washrooms and end-of-trip facilities. Select our square doors for a robust look, or upgrade to our generously arched doors for a contemporary and stylish touch.



* Compact laminate is not designed for permanent immersion. Please ensure that installation conforms to the National Construction Code and water is not allowed to pool at the base of the partitioning.

Arched Doors and Panels in Laminex Multipurpose Compact Laminate AbsoluteMatte Black.

Pedestal Mounted System

A functional and affordable system that is mounted off the floor with adjustable anodised aluminium legs, and is braced overhead.



Doors in Laminex Multipurpose Compact Laminate in Oyster Linea. Panels in Laminex Multipurpose Compact Laminate in Battalion.

Floor Mounted System*

All about the look, this system has floor mounted front panels with no visible fixings, and is braced overhead.



Doors in Laminex Multipurpose Compact Laminate Moose. Panels in Laminex Multipurpose Compact Laminate Charcoal.

Freestanding System

A modern style system that is floor mounted on a specifically designed anodised aluminium skirt and does not require overhead bracing.



Doors in Laminex Multipurpose Compact Laminate Oyster Grey. Panels in Laminex Multipurpose Compact Laminate Black.

Privacy Plus System*

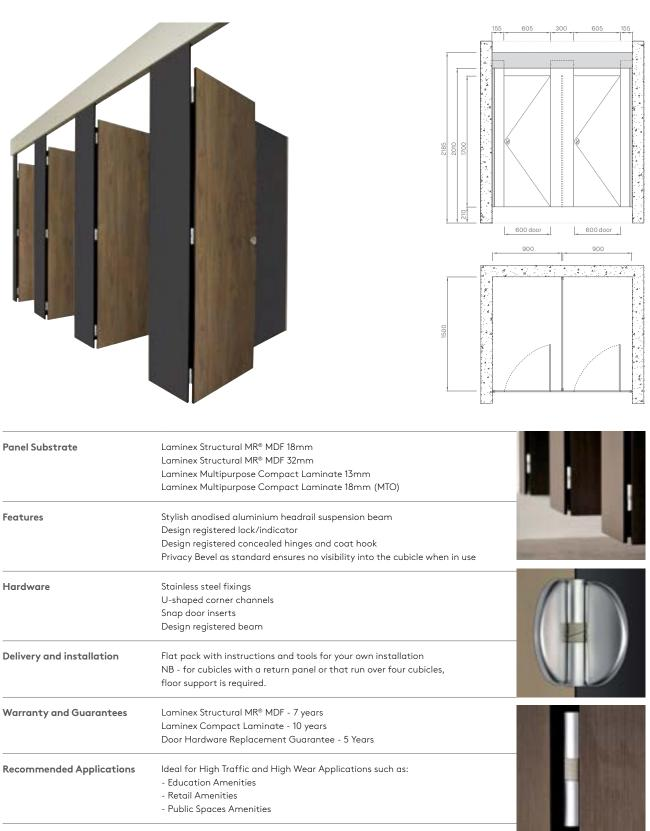
A full height system, mounted floor to ceiling with a lengthened door specifically designed for additional privacy. Suitable for unisex applications.



Doors in Laminex Multipurpose Compact Laminate in Fossil. Panels in Laminex Multipurpose Compact Laminate in Seasoned Oak.

Beam Suspended System

A premium system that floats off the floor for a sleek look and superior clean ability.

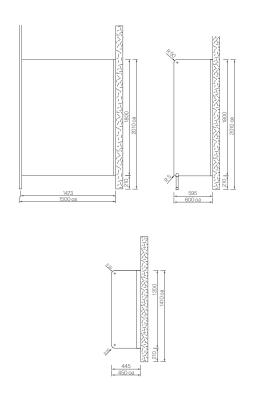


Doors in Laminex Multipurpose Compact Laminate in Natural Walnut and panels in Laminex Multipurpose Compact Laminate in Battalion.

Privacy & Wall Panels

Privacy screen for open bathrooms which allows for flexibility in design and alignment of decor for consistency.





Models	Floor to ceiling						
	- Entry panels & screens in high traffic areas.						
	- Suitable for panels over 600mm wide.						
	Pedestal Mounted						
	- Screens in low traffic areas.						
	- Suitable for panels up to 600mm						
	Urinal Partition						
	- For privacy between urinals						
Panel Substrate	Laminex Structural MR® MDF 18mm for dry areas						
	Laminex Structural MR $^{ m e}$ MDF 32mm for dry areas						
	Laminex Multipurpose Compact Laminate 13mm for high humidity areas						
	Laminex Multipurpose Compact Laminate 18mm (MTO)						
Hardware	Stainless steel fixings						
	Exclusive custom fixing channel - Royal Channel						
Delivery and installation	Delivered as a flatpack with instructions & tools for your own installation.						
Warranty & Guarantees	Laminex Structural MR® MDF - 7 years						
-	Laminex Compact Laminate - 10 years						
	Hardware - 2 Years						

Privacy Panels: Laminex Multipurpose Compact Laminate in AbsoluteMatte French Navy.

Custom Systems

Whether it's alternate hardware or fixings, odd shaped or routed doors, talk to our specialist team about a custom design that suits your needs.

Kinder System

With rounded corners, and available in a variety of colours, this reduced height partition system is perfect for any childcare facility.

Panel Substrate	Laminex Multipurpose Compact Laminate 13mm for high humidity areas Laminex Multipurpose Compact Laminate 18mm (MTO)
Hardware	Stainless steel fixings U-shaped corner channels
Delivery and installation	Delivered as a flat pack with instructions and tools for your own installation
Warranty and Guarantees	Laminex Compact Laminate - 10 years Door Hardware Replacement Guarantee - 5 Years





Ceiling Suspended System

An impression of total suspension. Suspend your partitions from within the ceiling without touching the floor beneath.

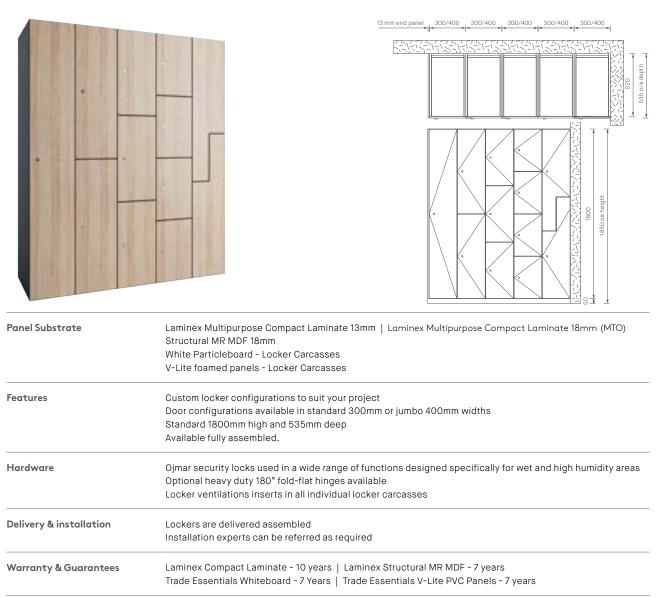
Laminex Multipurpose Compact Laminate 13mm Laminex Multipurpose Compact Laminate 18mm (MTO) Laminex Structural MR MDF 18mm or 32mm				
Stainless steel fixings U-shaped corner channels				
Concealed above ceiling				
Delivered as a flat pack with instructions and tools for your own installation				
Laminex Compact Laminate - 10 years Laminex Structural MR MDF - 7 years Door Hardware Replacement Guarantee - 5 Years				





Lockers

Multiple configurations and lock options available. Durable 13mm Laminex Compact Laminate end panels and doors with Decorated Particleboard or V-Lite carcase. Ventilation ensures suitability for humid areas.



Locks

Laminex Waterloo Lockers use Europe's market leader, Ojmar locks, for our wide range of lock options. Ojmar locks have an unmatched reputation as the best locks in the common wet and humid conditions of locker areas.











 ${\sf Lockers \ in \ } \textbf{Laminex \ Multipurpose \ Compact \ Laminate \ in \ Classic \ Oak \ with \ Key \ Lock \ hardware. }$



Vanities

Extremely durable Laminex 13mm Compact Laminate Vanities come deep, fullyrecessed and semi-recessed with splash backs. Standard as well as custom options available. Excellent water resistance, offering a premium level of hygiene.




Panel Substrate	Laminex Multipurpose Compact Laminate 13mm
	Laminex Multipurpose Compact Laminate 18mm (MTO)
Features	Standard 520mm deep fully recessed and 350mm deep semi recessed top
	Choice of square or round basins
	Available with or without 100mm high splash back
	300 mm high front fascia to conceal fittings and increase strength and structural integrity
	Decorative end panels
	Comes in a variety of colour options in the Laminex range
	Length customised to suit individual requirements
Hardware	All components and parts are impact resistant and non-corrosive
Delivery & installation	Flat pack with instructions and tools for your own installation
	Installation experts can be referred as required
Warranty & Guarantees	Laminex Compact Laminate - 10 years

Vanities in Laminex Multipurpose Compact Laminate in Battalion.



Seating & Combination Units

Market leading dry and wet area solution, standard sizes and custom design, durable option for high traffic areas. Wall seating, island seating and custom seating available in full or slat bench seating. Optional back support and coat hook rail above.



Island & Wall Seating in Laminex Multipurpose Compact Laminate in Raw Birchply.

Combination Unit in Laminex Multipurpose Compact Laminate in Charcoal, Oyster Grey & Raw Birchply.



Step 02 Choose Your Substrate

: Laminex Multipurpose Compact Laminate in Raw Birchply Darby Plaza. Designer: EJE Architects. aphy: Jim Young, Australian National Construction Review.

Materials Substrate

Wet or dry areas - our products stand up in any environment.

All substrates are proudly made in Australia.

Laminex Multipurpose Compact Laminate 13mm

- Self-supporting high pressure laminate based on thermosetting resins homogeneously reinforced with cellulose fibres.
- High pressure decorative laminate applied to both sides.
- All cut edges have a polished black edge that doesn't require additional laminate for added protection.
- Excellent resistance to scratches, graffiti, vandalism and water.
- Premium level of hygiene protection in healthcare environments.
- Limited colours also available in 18mm, refer to Availability Guide.
- All Laminex Multipurpose Compact Laminate comes with Protec+ Antimicrobial Technology, making it the safer choice.
- Global GreenTag Certified Level A.

) Made in Australia



Protec⁺ Antimicrobial Technology

NET & DRY AREAS

Laminex Structural MR[®] MDF 18mm/32mm

- A robust MDF core that provides superior impact resistance. The 18mm substrate features an extra high density core for up to twice the impact resistance of Laminex Vertiboard 18mm.
- Decorative melamine surface pressed on both sides of the board.
- All Laminex Structural MR MDF comes with Protec+ Antimicrobial Technology, making it the safer choice.
- Global GreenTag Certified- Level A.

) Made in Australia



Protec¹ Antimicrobial Technology

Step 03 Choose Your Colours



Legend

WET & DRY AREAS

MC Laminex Multipurpose Compact Laminate

DRY AREAS ONLY

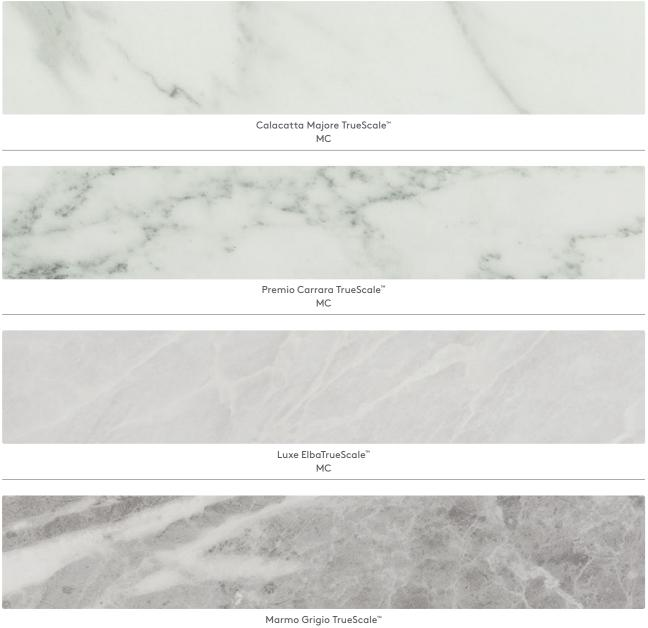
ST Laminex Structural MR® MDF





Introducing to Multipurpose Range Laminex TrueScale[™]

Laminex TrueScale is a celebration of scale and stone. In a market first, slabs of immense size have been reproduced and printed without repeat, down to the smallest detail.




MC



Scan here to

Multipurpose Compact Laminate AbsoluteMatte® Finish

Available now in Laminex Compact Laminate, AbsoluteMatte is a super-matte, intriguingly tactile and fingerprint-resistant surface. With the combination of InvisiTouch[™] Technology, Protec⁺ Technology and Compact Laminate features, Laminex AbsoluteMatte[®] Multipurpose Compact Laminate is an extremely durable, hygienic, world-leading surface that stays looking smarter and cleaner for longer.



Note: Other AbsoluteMatte decors are available MTO for larger projects. Minimum Order Quantities apply.

Laminex AbsoluteMatte Compact Laminate Features

















Horizontal Application Vertical Application

Fingerprint n Resistant Antimicrobial

Stain Resistant

Heat Resistant

Water Resistant Scratch Resistant

UV Stable Indoor Use



Made in Australia





Antimicrobial Technology Indoor

Availability Guide

Waterloo Partitioning Systems are available in all Laminex Multipurpose Compact and Laminex Structural MR MDF colour and finish options, giving you the choice of over 50 stunning décor options. Refer to the availability guide below for a complete list of Colour & Finish options for each substrate.

		APPLICATION	WET & DRY AREAS		DRY AREAS ONLY							
	PRODUCT		MULTIPURPOSE COMPACT LAMINATE				STRUCTURAL MR MDF					
	тні	CKNESS (MM)			мм		18MM	18MM		32MM		
ш		FINISH	NATURAL	0	NUANCE	ABSOLUTE			51 I. I.F.		NUANCE	
ТҮРЕ	COLOUR DESCRIPTION	CODE	NATURAL	CHALK	NUANCE	MATTE™	NATURAL	NATURAL	FLINT	CHALK	NUANCE	NATURAL
	Aries	079	✓									
	Battalion	042	✓				✓					
	Black	460	✓		✓	✓			✓			
	Charcoal	461	✓									
	Fossil	463	✓									
	Fox	080	\checkmark				\checkmark					
Ň	French Navy	8541	\checkmark			\checkmark		✓				
WHITES & NEUTRALS	Ghostgum	086	✓					✓				
NEU.	Lava Grey	8538	✓									
ES &	Olivine	161	✓					✓				
H	Otway	1035	✓			✓			✓			
	Oyster Grey	327	✓			✓		~				
	Parchment	202	✓									
	Polar White	205	✓					✓				
	Spinifex	8539	✓					✓				
	Terril	2297	✓			✓			✓			
	Tornado	081	✓									
	White	200	✓		✓	~	✓	✓				✓
	Burnished Wood	602	✓		✓			✓				
	Calm Oak		✓									
	Classic Oak	8537	✓		\checkmark		✓	~			\checkmark	
	Danish Walnut	643	~					~				
	Elegant Oak	078	✓	✓				~		\checkmark		
	Fox Teakwood	8907	~									
	Lustrous Elm	274	√		√							
	Natural Walnut	068	~									
	Oyster Linea	289	√									
	Planked Urban Oak	9312	~									
	Raw Birchply	8910	✓	√				~				
	Rural Oak	077	√									
	Seasoned Oak	458	✓ ✓	1								
	Sublime Teak	288	✓ √	~				~		~		
	Coastal Sunrise	1034	✓ ✓									
	Golden Wattle	1033	✓ ./						1			
TS	Moroccan Clay	150	√ √						√			
ACCENTS	Moose New Graphite	134 486	✓ ✓									
AC			 ✓ 									
	Pillarbox Portsea	438 1031	✓ ✓					1				
	Zincworks	869	✓ ✓					~				
	Zincworks Calacatta Majore TrueScale	3001	✓ ✓									
	Luxe Elba TrueScale	3003	✓ ✓									
ALS	Manhattan Concrete	637	↓									
MINERALS	Marmio Grigio TrueScale	3005	 ✓ 									
Ĭ	Premio Carrara TrueScale	3003	↓									
	Greystone	772	 ✓ 									
	Orcystone	//2	•									

Specifying Laminex Waterloo

Laminex Waterloo Partitioning Systems have been tested and fully comply with:

- Clause 6.2 of the Australian Standard AS1428.1:2009 Design for Access and Mobility Part 1:
- General requirements for access, detailing minimum:
- Width requirements (900 & 920mm internal)
- Height below head rail (2000mm above finish floor level)
- Door gap spacings (>700mm)
- Space inside cubicles (900mm clear space in front of toilet pan)
- Disabled requirements



ABOVE: Floor to Ceiling Partitioning System in **Laminex Multipurpose Compact Laminate** in **Classic Oak**. Project: Pinnacle One Gym. Architect/Designer: InOne Projects. Photographer: Martin Seigner (FRMEZ).

Specification Guide

Please use the following table to specify Laminex Waterloo Partitioning Systems:

ltem	Description	Supplier	Comments	Image
Toilet Partitioning – Pedestal Mounted	System: Pedestal Mounted System Code: TP01 Hardware & Channels: Anodised Aluminium/ Matte Black Material: [Insert Substrate & Thickness Here] Colour: Doors – [Insert Colour Here] Panels – [Insert Colour Here] Finish: [Insert Finish Here]	Laminex Waterloo Partitions Contact: partitioning@laminex.com.au 132 136 (option 5)	Installation in accordance with manufacturer's recommendations. Ambulant cubicle's to be installed to comply with AS1428.1-2009	
Toilet Partitioning – Floor Mounted	System: Floor Mounted System Code: TP02 Hardware & Channels: Anodised Aluminium/ Matte Black Material: [Insert Substrate & Thickness Here] Colour: Doors – [Insert Colour Here] Panels – [Insert Colour Here] Finish: [Insert Finish Here]	Laminex Waterloo Partitions Contact: partitioning@laminex.com.au 132 136 (option 5)	Installation in accordance with manufacturer's recommendations. Ambulant cubicle's to be installed to comply with AS1428.1-2009	
Toilet Partitioning - Floor to Ceiling	System: Floor to Ceiling System Code: TP03 Hardware & Channels: Anodised Aluminium/ Matte Black Material: [Insert Substrate & Thickness Here] Door Shape: [Arched or Square] Colour: Doors – [Insert Colour Here] Panels – [Insert Colour Here] Finish: [Insert Finish Here]	Laminex Waterloo Partitions Contact: partitioning@laminex.com.au 132 136 (option 5)	Installation in accordance with manufacturer's recommendations. Ambulant cubicle's to be installed to comply with AS1428.1-2009	
Toilet Partitioning - Freestanding	System: Freestanding System Code: TP04 Hardware & Channels: Anodised Aluminium/ Matte Black Material: [Insert Substrate & Thickness Here] Colour: Doors – [Insert Colour Here] Panels – [Insert Colour Here] Finish: [Insert Finish Here]	Laminex Waterloo Partitions Contact: partitioning@laminex.com.au 132 136 (option 5)	Installation in accordance with manufacturer's recommendations. Ambulant cubicle's to be installed to comply with AS1428.1-2009	
Toilet Partitioning – Privacy Plus	System: Privacy Plus System Code: TP05 Hardware & Channels: Anodised Aluminium/ Matte Black Material: [Insert Substrate & Thickness Here] Colour: Doors – [Insert Colour Here] Panels – [Insert Colour Here] Finish: [Insert Finish Here]	Laminex Waterloo Partitions Contact: partitioning@laminex.com.au 132 136 (option 5)	Installation in accordance with manufacturer's recommendations. Ambulant cubicle's to be installed to comply with AS1428.1-2009	
Toilet Partitioning – Beam Suspended	System: Beam Suspended System Code: TP06 Hardware & Channels: Anodised Aluminium/ Matte Black Material: [Insert Substrate & Thickness Here] Colour: Doors – [Insert Colour Here] Panels – [Insert Colour Here] Finish: [Insert Finish Here]	Laminex Waterloo Partitions Contact: partitioning@laminex.com.au 132 136 (option 5)	Installation in accordance with manufacturer's recommendations. Ambulant cubicle's to be installed to comply with AS1428.1-2009	
Toilet Partitioning – Custom System	System: Custom System Code: TP07 Hardware & Channels: Anodised Aluminium/ Matte Black Material: [Insert Substrate & Thickness Here] Colour: Doors – [Insert Colour Here] Panels – [Insert Colour Here] Finish: [Insert Finish Here]	Laminex Waterloo Partitions Contact: partitioning@laminex.com.au 132 136 (option 5)	Installation in accordance with manufacturer's recommendations. Ambulant cubicle's to be installed to comply with AS1428.1-2009	

ltem	Description	Supplier	Comments	Image
Lockers	System: [1,2,3,4,Z]-Door Locker System Code: LOO1 Hardware & Channels: [Insert Lock System Here.] Material: Doors- 13mm Compact Carcase material – V-Light Colour: [Insert Colour Here] Finish: [Insert Finish Here]	Laminex Waterloo Partitions Contact: partitioning@laminex.com.au 132 136 (option 5)	All joinery locks to be keyed to client's specifications. Allow for coordination with client onsite.	
Island Seating	System: Island Bench Seating Code: IS01 Hardware & Channels: Anodised Aluminium/ Matte Black Material: 13mm Laminex Multipurpose Com- pact Laminate Colour: [Insert Colour Here] Finish: [Insert Finish Here]	Laminex Waterloo Partitions Contact: partitioning@laminex.com.au 132 136 (option 5)	Install as per manufacturer's specifications / recommendations	THE PARTY
Wall Seating with Coat Hook Rail	System: Wall Bench Seating w/ Coat Hook Rail Code: WS01 Hardware & Channels: Anodised Aluminium/ Matte Black Material: 13mm Laminex Multipurpose Com- pact Laminate Colour: [Insert Colour Here] Finish: [Insert Finish Here]	Laminex Waterloo Partitions Contact: partitioning@laminex.com.au 132 136 (option 5)	Install as per manufacturer's specifications / recommendations	
Combination Unit	System: Combination Unit Code: CU01 Hardware & Channels: [Insert Lock System Here] Anodised Aluminium/Matte Black Legs Material: 13mm Laminex Multipurpose Com- pact Laminate Colour: [Insert Colours Here] Finish: [Insert Finish Here]	Laminex Waterloo Partitions Contact: partitioning@laminex.com.au 132 136 (option 5)	Install as per manufacturer's specifications / recommendations	
Privacy Panel	System: Privacy Panel Code: PP01 Hardware & Channels: Anodised Aluminium/ Matte Black Material: 13mm Laminex Multipurpose Com- pact Laminate Colour: [Insert Colour Here] Finish: [Insert Finish Here]	Laminex Waterloo Partitions Contact: partitioning@laminex.com.au 132 136 (option 5)	Install as per manufacturer's specifications / recommendations	
Vanity – Fully- Recessed	System: Fully-Recessed Vanity Code: VA01 Hardware & Channels: Anodised Aluminium/ Matte Black Material: 13mm Laminex Multipurpose Com- pact Laminate Colour: [Insert Colour Here] Finish: [Insert Finish Here]	Laminex Waterloo Partitions Contact: partitioning@laminex.com.au 132 136 (option 5)	Install as per manufacturer's specifications / recommendations	
Vanity – Semi- Recessed	System: Semi-Recessed Vanity Code: VA02 Hardware & Channels: Anodised Aluminium/ Matte Black Material: 13mm Laminex Multipurpose Com- pact Laminate Colour: [Insert Colour Here] Finish: [Insert Finish Here]	Laminex Waterloo Partitions Contact: partitioning@laminex.com.au 132 136 (option 5)	Install as per manufacturer's specifications / recommendations	

Visit Us

For technical information visit **laminex.com.au**

Contact Us

For all Waterloo enquiries call 132 136 (option 5) or email us at **partitioning@laminex.com.au**

Product Sample

For a sample visit Laminex.com.au

Follow Us

- f facebook.com/Laminexau
- $oldsymbol{p}$ au.pinterest.com/Laminexau
- instagram.com/Laminexau
- ▶ youtube.com/Laminexau

Laminex Waterloo Partitioning is manufactured, marketed and distributed by Laminex Group Pty Limited ABN 98 004 093 092, trading as Laminex. The colours and finishes for all imagery and product swatches in this brochure may vary due to paper, printing processes and photographic lighting. For an accurate representation of the product, please view a physical sample. Please obtain a copy of the terms and conditions of the applicable warranties from laminex.com.au. All warranties are in addition to any rights that may exist under the Australian Consumer Law. Laminex, Waterloo.

The content of this document is intended as a guide only and its use in any respect is strictly at your own risk. While Laminex has taken all reasonable care in producing this document, Laminex makes no representations or warranties, express or implied, as to the accuracy, reliability or completeness of the information. We recommend that you seek independent advice to determine the suitability of any product or information for your intended application. To the extent permitted by law, Laminex disclaims all liability (including liability for negligence) for all loss, damage, liability or claim resulting from the use of the information provided in this document. Liability which cannot legally be excluded is limited to the maximum extent possible.

Copyright in this document is owned by Laminex Group Pty Limited (Laminex). All rights reserved. You must not use, copy, disclose or distribute the content of this document without Laminex' prior written permission.

Copyright © 2023, Laminex Group Pty Limited

LAM6913 | LNX0134 | 06/23



